

UNDERSTAND YOUR PATIENTS WITH PERIPHERAL ARTERY DISEASE (PAD)

AS A HEALTH CARE PROVIDER, YOU UNDERSTAND WHAT NEEDS TO BE DONE, BUT DO YOUR PATIENTS?

Today's health care environment is very diverse, and physicians interact with patients from an ever-growing range of ethnic and cultural backgrounds.

In your role as a care provider, you have the opportunity to help your patients understand their disease states, risk factors and available treatment options so they can take the steps that are appropriate for their care.

That is why Boston Scientific has conducted research into learning more about how certain demographics, specifically women and minorities, are dealing with their diagnosis of certain disease states so that we can help you with your outreach and interactions. The information provided here can help you and your marketing staff get a glimpse into the drivers and barriers your patients may be facing with their health.

KNOW YOUR PATIENTS: DIVERSE PATIENT PROFILE*

WH₀

DEMOGRAPHICS

- · 94% graduated from high school
- 66% currently work (more likely than other disease states)
- 56% are married and have an average household size of 1.9 members
- 51.5 years old on average
- 44% earn a combined household income of under \$50k per year

CONDITIONS

 Some forced to stop working and now living on fixed income

WHAT

WHAT THE PATIENT SAYS & DOES

- · 82% regularly follow doctors orders
- 48% say that Peripheral Artery Disease frequently impacts their quality of life
- · 22% often encounter barriers in getting healthcare
- They need information on diet & exercise, treatment options and clinical trials, with prompt responses from providers

WHAT THE PATIENT THINKS & FEELS

- They are more likely to get nervous around MDs and feel burdened by physical limitations
- They do not want to burden family so try to stay independent, while others need daily support



WHEN & WHERE

IDENTIFYING THE MOST EFFECTIVE WAY TO REACH THE CUSTOMER

- · 84% use their smartphone to access the web
- 79% use Facebook and 74% shop on Amazon
- 70% stream Netflix and 73% stream YouTube content
- They regularly use WebMD and do web searches to explore treatment options and general health info
- They like to watch movies, the news, documentaries, dramas and sports

HOW

WHAT ARE THEIR MOST MOTIVATING VALUES?

- · Worsening symptoms
- Learning more about the disease through people who have the disease
- Learning more about issues and options through health care providers

HOW DO WE SPOT THEM?

- 78% are searching for treatment options online
- 35% are on their smartphones 7+ hours a day

PATIENT PERSPECTIVE: BARRIERS TO RECEIVING CARE



RECEIVE CARE IN PRIVATE MD OFFICE

54%

PLIT OFF

A SURGERY

52%

HAVE A PROBLEM GETTING CARE

WHAT BARRIERS ARE THEY FACING?

The cost of healthcare or insurance Physical limitations (walking, wheelchair, etc.) I get nervous around doctors Distance to receive care Doctor's office hours



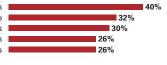
® Q Q

PATIENT INSIGHT:

PATIENTS ARE DEALING WITH CHRONIC PAIN AND A LACK OF SUPPORT.

WHAT COULD HELP GET NEEDED CARE?

Helpline or call center to speak with medical specialists
Help understanding insurance coverage
Education materials on treatment, clinical trials & locations
Printed education on health issues and conditions
Online education on health issues and conditions





UNDERSTAND YOUR PATIENTS WITH PERIPHERAL ARTERY DISEASE (PAD)

HOW YOU CAN HELP: BREAK THROUGH THE BARRIERS

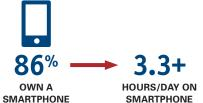
BARRIER	PATIENT INSIGHT	RECOMMENDATIONS
DOCTOR'S OFFICE HOURS	 38% want to be able to text their health care provider 38% want to be able to visit their MD online 30% want weekend hours 28% want late night hours 16% want to be able to email their MD 	 Have email or online communications for when the office is closed Make a generic email address for patient questions that goes to multiple people on staff Offer urgent care solutions, and late night or weekend hours
UNDERSTANDING TREATMENT OPTIONS	 56% felt overwhelmed when diagnosed 54% try to put off having a medical procedure 43% want to speak more with their doctor 40% want treatment options written out 	 Provide written handouts of ALL treatment options and how to halt disease progression Educate patients on the importance of getting treatment Provide care team that can answer questions
TRANSPORTATION / CLOSER CARE	Some patients know their insurers offer rides but find it difficult to figure out how to use the service	Have open communications about transportation issues Offer a clinic shuttle service where transportation appointments can be made

CONNECT WITH YOUR PATIENTS

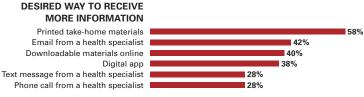
INFORMATION CHANNELS, MEDIA USAGE & SHOPPING

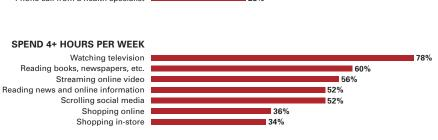












TRUSTWORTHY SOURCES OF INFORMATION



TOP SOURCES OF HEALTH INFORMATION

- 1 Primary Care Physician
- 2 Internet
- 3 Other Specialists
- 4 Health Forums
- 5 Other Health Care Provider

